

# Research Journal of Pharmaceutical, Biological and Chemical Sciences

## Drug Discovery In Plant Pathology On The Basis Of Computer Aided.

Anupam Yadav, Manoj Kumar Yadav, and Piyush Yadav\*.

Prasad Institute Of Technology, Department Of Pharmacy, Jaunpur – 222001, Uttar Pradesh, India.

### ABSTRACT

Many chemicals found in plants have been used as drugs, either in their original form or in their synthetic form. Plant secondary metabolites can function as drug precursors, drug prototypes, and drug probes. Recent advances in the discovery of drugs from plants, including details of approved drugs. Here, we suggest that time mature discovery / development of computer-assisted drugs (CADD) in the pathology of molecular plants. CADD played an important role in important medical advances for the past thirty years. There are also extracts of several plants or "phytomedicines" from clinical trials for the treatment of various diseases. In the future, compounds found in plants will still be an important part of the list of medicines available to physicians, especially with the discovery of new analytical methods such as LC-NMR-MS and LC SPE-NMR to accelerate future detection.

**Keywords:** SBDD, Drug discovery on computer-aided, agro-chemicals, Structure-based CADD, Ligand-based CADD, Control of plant disease.

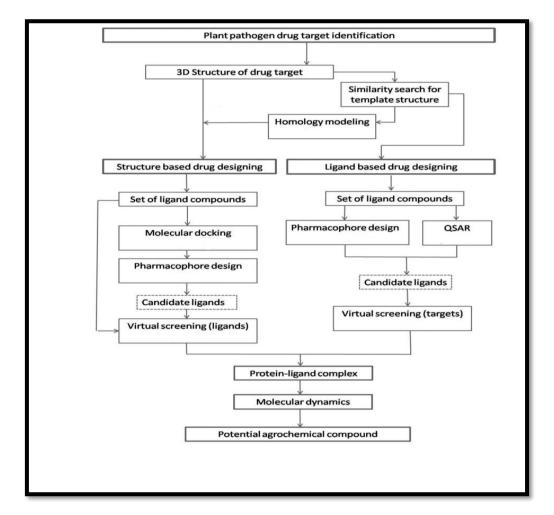
https://doi.org/10.33887/rjpbcs/2022.13.1.8

\*Corresponding author



#### **INTRODUCTION**

Bringing a new drug to market is a very expensive process monetary policies, personnel capacity, and time. Drug availability and development takes an average of 10-15 years. Plant disease control is one of the challenges all humanity is responsible for ensuring that present and future people are well fed [12]. Hire-guidance on the availability of computer-assisted drugs (CADD) tech-niques are the top pharmaceutical companies and other research groups are important in the first phase of treatment availability to speed up the drug development process in a cost-effective way to reduce failures in the final stage. Two decades ago, the computer assisted medicine design (CADD) has become a critical part of devel-use of new drugs in the pharmaceutical industry. However, CADD is not available used to indicate the formation / development of chemicals can control plant diseases of plants. Only a handful of study .It has been developed using CADD in plant pathology. HTS continues to be a major part of the drug discovery process in the pharmaceutical industry because of its high efficiency, lack of basic understanding of cellular machinery after the function of the displayed hits can interfere with searching for a promising candidate [1].



#### Figure - A diagram of a typical computer aided drug discovery process for agrochemicals.

The current state of the drug discovery process it involves a number of fields, such as chemical and synthetic biology, computational chemistry, organic synthesis, and pharmacology. Therefore, it has many varieties Categories: (a) Target identification involves a single attainment the division of individual objectives to investigate their activities and exposure to a specific disease. (b) Target verification is the stage at which drugs are targeted linked to genital herpes, and their ability to do this regulates biological functions in the body after binding to a partner molecule. Many studies were conducted to find that the targeted macromolecule is connected to the file state of illness [13] (c) Identifying leadership involves the discovery of a chemical by which it is produced shows the level of energy and specificity compared to a reasonable and thought-provoking target unable to treat the targeted disease. (d) Good leadership

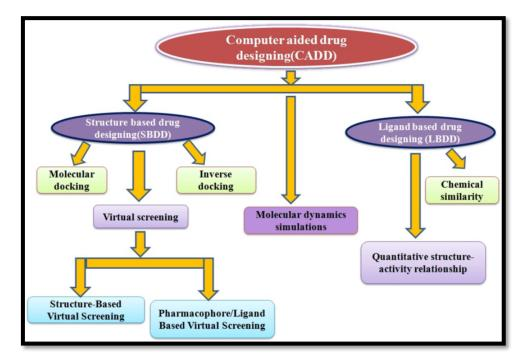
January - February

2022

13(1)



includes development of energy and other essential elements through iterative test cycles of lead and their own elements similes. Therefore, both in vitro and in vivo tests done prioritize and select candidates accordingly the potential for development as a safe and effective drug. In addition, structural relationships (employment) (SARs) developed to determine appropriate pharmacokinetic as well pharmacodynamic properties that can be used in analogs that will be combined for testing. (e) The pre treatment phase involves a combination of drugs and Structural research, in vivo animal studies of energy and toxicity, and the definition of mechanical toxicity [3].



#### What is CADD and Why Do We Want to Use It?

Drugs are compounds of chemicals / molecules that can activate or inhibit biomolecules, too, emoji life and human survival, In the past. The use of plant extracts as a source of treatment with various diseases and many people believe that plants they can have ways to protect themselves from disease as it continues to live in the abundance of viruses in nature. In the late 1800s, with major developments in the basic science such as identification of germs and viruses,in-depth knowledge of chemical substance in plants has become increasingly important in the treatment of diseases.[5] Computerized methods of drug design are based on a state that pharmacologically active compounds are effective in conjunction with their macromolecule targets, in particular proteins or nucleic acids. Great features of such interactions they include the corresponding isteric of the interactive areas of molecules, electrostatic forces, hydrophobic interactions and the formation of hydrogen bonds. These features in particular considered during the analysis and prediction of communication two molecules. Both integration and testing strategies that play an important role in drug discovery as well to develop and represent complementary approaches [11].

#### Structure-based drug design (SBDD)

In SBDD, the knowledge acquired from the binding site of a 3D macromolecule structure is used to design and evaluate ligands based on their predicted interactions with the protein binding site. Therefore, the identification of a valid drug the references and availability of its structural information are important first steps in SBDD. Research from the structure and computer biology assisted in the development of tein structures using X-ray crystallography, nuclear magnetic resonance (NMR), cryo-electron microscopy (EM), homology model, and molecular power. The SBDD method is a molecule which can have the effect of seeking the results of a particular biology proteins that depend on their ability to bind tosites in that protein [4].



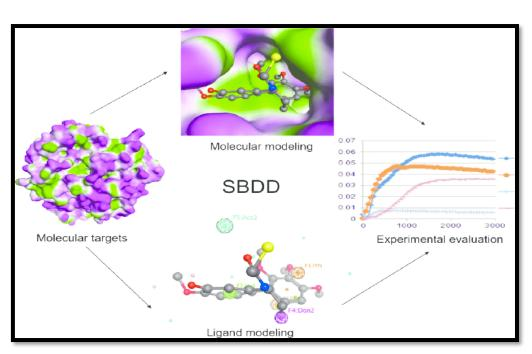
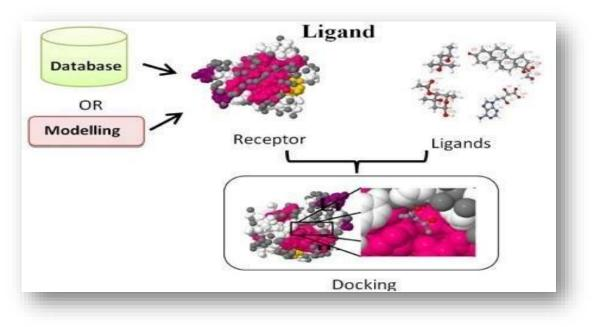


Figure: Structure-based drug design

## Ligand-based drug design (LBDD)

In cases where the 3D composition of the target protein is lacking, data taken from a set of active ligands .The appropriate target (receptor or enzyme) can be used to identify important architectural and environmental properties (molecular descriptions) based on visuals rational work.The same chemicals show the same nature feedback and communication with the target [8].



## Figure:- Ligand-based drug design

## Quantitative structure-activity relationship (QSAR)

Hansch and Fujita introduced the QSAR approach based on Hammett and Taft's land works (Hansch and Fujita, 1964; Hansch, 1969). Mass construction work relationship models (QSAR) retreat or classification models used to predict new chemical activities compounds based on their physico-chemical



properties [15]. In general, QSAR is a retrospective model in which it reports on 'predictive' (X) variables such as physico-chemical structures and molecular descriptions in 'reaction' (Y) dynamics similar to computer function. QSAR summarizes the relationships of molecular descriptions (chemical structures) that describe the unique physico-chemical complex compounds of their biological activity. Using this relationship, the QSAR model is used to predict the performance of new chemicals. The predictive power of the QSAR model depends on the definitions used in the model generation [7].

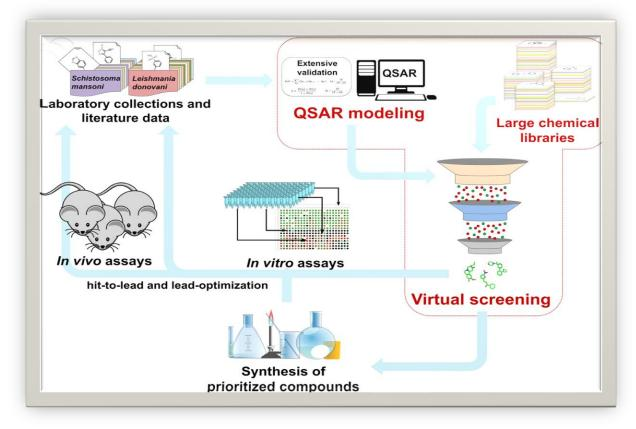


Figure: Quantitative structure-activity relationship

## De Novo ligand design (DnLD)

This method is best known as a passage that supports the drug-based approach in which the novel ligand is developed from the outset using the art of investigators to a great extent. Thanks to the benefits of new chemical compounds, DnLD has been successfully used in both SBDD and LBDD methods. In the case of SBDD, the chemical properties of the active site of the target are considered to form the novel chemicals, and in LBDD, chemical properties based on pharmacophore or QSAR are used to form a novel compound. However, the true nature of computer chemistry in most cases is uncertain and therefore the lack of strong evidence is a barrier to this approach. The integration of various transformations was done with chemical drawing tools, and the construction of the structure was done with energy reduction tools [6].



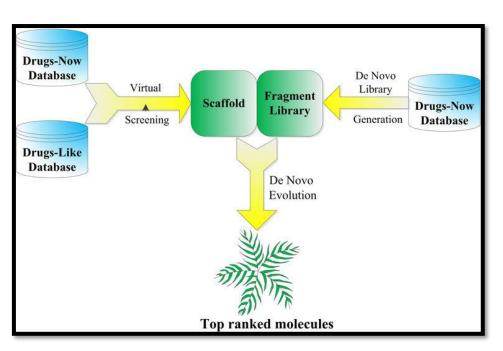


Figure: De Novo ligand design

### **Drug Discovery - Case Study**

In this section, we provide examples of plant germs in CADD. Below we show that candidate agrochemicals specific to the bacterial pathogen, Pseudomonas syringae and fungal pathogen, Colletotrichum gloeosporioides can be obtained using CADD concepts and tools [9].

**Homology model and validation:** In the Pseudomonas syringae, using a literature review, we selected two enzymes, MurD and MurE ligases, which are involved in the peptidoglycan biosynthesis of bacteria, as a possible alternative to rational drug design methods [14].

Modeling of the structures of MurD and MurE proteins from P. syringae. Among the models produced, the one with the smallest RMSD (root-mean-square deviation of the atomic ratio: the average distance between atoms of high protein) value and the last reduced power model was used for further analysis. The phi and psi angles represent the stereo-chemical parameters of the model, the coherence of the 3D generated structure with its amino acid sequence, and the regions of the model structure that can be rejected at 95% and 99% confidence intervals [16].

## Applications for computer design

Several CADD studies have been reported over the years.Here, we briefly describe the selected subjects that work effectively drug testing tools. In 2014, a study by Gao (2014) highlighted the structure sensible drug formation against histone acetyl transmission, an attractive target for the discovery of cancer drugs. In their study, the 3D structure of acetyl the transfer domain was obtained from the PDB model tests. However, as several important remains were present absent from the building, a homology model was used using the individual sequence of the target and the an imperfect human crystal structure as a template [10].



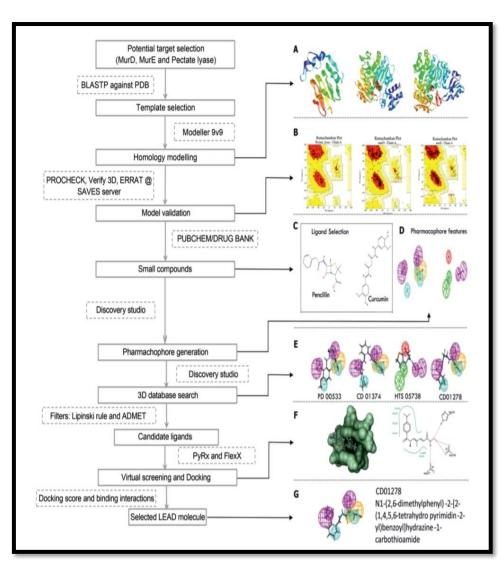


Figure: The CADD protocol employed in the case study.

## CONCLUSION

The development of computer-assisted drugs is a powerful tool in the search of promising drug addicts, especially when used In conjunction with the current tech biology screening technique. Except that CADD uses several limits and speculation, this is driven by information. Approach has become an important part of drug development process due to its ability to accelerate drug availability by we use existing information and ideas in the receptor-ligand interaction, strength and efficiency of structure, and synthesis.

#### REFERENCES

- [1] Adam M. Hist Philos Biol Biomed Sci 2005;36:513-537.
- [2] Durrant DJ and McCammon JA. Curr Opin Pharmacol 2010;10:770-774.
- [3] Burdine L, and T Kodadek. Chemistry and Biology 2004; 11: 593–597.
- [4] MF Sanner. Proteins Structure Function and Bioinformatics 2007;68: 726–737.
- [5] Wilson GL, and MA Lill. Future Medicinal Chemistry 2011; 735–750.
- [6] Vuorinen, A., and D. Schuster. Methods 2015;71: 113–134.
- [7] Imam J, Singh PK, and Shukla P. Front. Microbiol 2016;7:1488.
- [8] Katiyar C, Gupta A, Kanjilal S and Katiya S. Ayu 2012; 33:10-19.
- [9] Mole BM, Baltrus DA, Dangl JL, and Grant SR. Trends Microbiol 2007;15:363-371.
- [10] Ferreira LG, Dos Santos RN, Oliva G, and Andricopulo AD. Molecules 2015;20:13384-13421.

January – February 2022 RJPBCS 13(1) Page No. 56



- [11] Pozzan A. Curr Pharm Des 2006;12(17): 2099-2110.
- [12] Petrovska BB. 2012, Historical review of medicinal plant usage. Pharmacognosy Rev 6: 1-5.
- [13] Veselovsky AV, Ivanov AS. Curr Drug Targets Infect Disord 2003; 3: 33-40.
- [14] Bratkovic T, Lunder M, Urleb U, Strukelj B. J Basic Microbiol 2008; 48(3):202-6.
- [15] Hansch C, Fujita T. J Am Chem Soc 1964;86:1616–1626.
- [16] Laskowski RA, MacArthur MW, Moss DS, Thornton JM. J Appl Cryst 1993;26:283–291.